

SOLUTIONS FOR CONSERVATION AREAS & LISTED BUILDINGS





Heritage Design for 21st Century Living

The design brief for The Residence Collection was to extract the key principles, shapes and dimensions from Article 4 directions for windows, and integrate market leading technology into the design using virtually maintenance free materials; your windows and doors won't warp, swell, flake or need sanding and painting, ever! The Residence Collection offers a suite of thermally and acoustically superior window and door systems, featuring the latest security, maintenance and performance innovations, whilst still appearing traditional. A beautiful addition to your home.

WHAT ARE ARTICLE 4 DIRECTIONS & DO THEY APPLY TO MY HOME?

Article 4 directions are made by the local planning authority, and this can affect you when installing windows in your home. They restrict the scope of permitted development rights, either in relation to a particular area or site, or a particular type of development anywhere in the authority's area. Article 4 directions are used to control works that could threaten the character and architectural merit of an area or building of acknowledged importance. This means that new windows and doors *may* need planning permission. Windows are the defining feature and focal point of any building and the type of window installed can improve or completely ruin the look of a building, which is important in conservation areas or listed buildings.

WHAT IS A CONSERVATION AREA?

An area "of special architectural or historic interest, the character or appearance of which it is desirable to preserve or enhance". Many of our towns, villages and cities rely on correctly specified windows for much of their architectural impact and character. Inappropriate, poor quality replacement windows can easily erode traditional features on historic buildings.

WHAT IS A LISTED BUILDING?

Listing is not a preservation order, preventing change. It does not freeze a building in time, it simply means that listed building consent must be applied for in order to make any changes to that building, which might affect its special interest. It's there to protect the aesthetic of that building.

HOW DOES THE RESIDENCE COLLECTION FIT INTO THIS?

A more modern approach has been for planning authorities to approve the use of The Residence Collection in conservation areas because of its authentic design. It has been specifically designed to aesthetically replicate the documented historical window designs from the 19th Century period (read on in the brochure to see proof of this!) and therefore has been approved for use in many areas across the UK. The Residence Collection has also been fitted in some listed buildings, however the local authority uses listed building consent to make decisions that balance the site's historic significance against other issues, such as its function, condition or viability. With listed building consent it is not always just about the aesthetic, it can sometimes be about the material choices too.

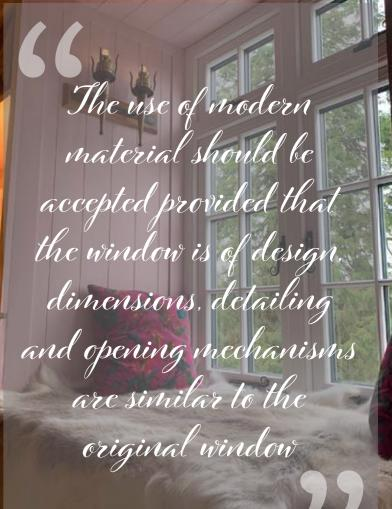
Please note, you should always obtain planning permission from the Local Planning Authority before commencing work.















Clotted Cream

Afternoon tea wouldn't be complete without it! Clotted Cream is a pretty, traditional colour, which creates delightfully inviting homes with a gentle warmth.



Painswick

Named in honour of the historic wool town set in the Cotswold Hills, with a nod to the traditional era of Downton Abbey! The modest grey green of Painswick has become one of our most popular finishes in recent years. This rather indeterminate colour brings a softness to homes.













Preserve Kerbside Appearance

If you are looking for kerbside appeal, look no further. The flush sash exterior is timeless and a true recreation of traditional $19^{\rm th}$ Century timber windows and doors. This is achieved by mirroring the sizes historically documented and as listed in Article 4 directions. Furthermore, all the glass sightlines are perfectly equal providing symmetry and style. The internal shape and depth is completely authentic and gives an elegant and distinctively deep appearance.

CASE STUDY: SCARBOROUGH COLLEGE

This beautiful 14-acre site in the seaside town of Scarborough has been committed to the highest standards of education for over 100 years for children aged 3 - 18.

Specified for its authentic timber aesthetic, R9 in our classic colour choice Grained White was the perfect fit for this Grade II listed building.

Residence 9 is the ultimate timber alternative system, also achieving one of the highest classifications of British Standard weather tests due to its robust design and market leading thermal and acoustic values, far surpassing the British Building Regulation requirements. The result is a heritage building restored to the highest standards, not only sympathetic to its rich history, but with unbeatable performance too.

- Class 4 Air Permeability; Class E900 Water Tightness; Class B5 3000Pa Exposure
- Recycled sections for enhanced screw retention and galvanised
- steel sections optimised for strength

 44mm glazing can achieve up to A++ or 0.74 W/m²K and 28mm glazing can achieve up to A or 1.23 W/m²K

Windows	Residence 9
Installer	Centurion Windows
Location	Scarborough
Manufacturing Method	Mechanical joints on sash and frame
Configuration	Open out French windows featuring horizontal Georgian bars. Finished internally with black monkey tail hardware.
Colour	External: Grained White Internal: Grained White
Glazing Bead	28mm decorative bead









SCAN ME TO VIEW **CONSERVATION AREA INSTALLATIONS**

EXTERNAL & INTERNAL COLOUR **GRAINED WHITE**



Gennine Heritage Design

19th Century timber windows were hand crafted and in order to truly replicate the features of this window style, The Residence Collection combines modern machining processes with the eye of a craftsman. A range of authentic styles and configurations, allows you to recreate and preserve traditional details, redefining modern windows and doors.



Flush Sash Sash Sightline 2 1/2" (65mm) Frame Depth 3 3/4" (95mm) Frame Sightline 2 1/2" (65mm) Frame Depth 4" (100mm) covers old paint line

TRADITIONAL SIGHTLINES

Flush sash authentically replicates 19th Century timber window and door aesthetics, maintaining equal sightlines.

GEORGIAN BAR

The Residence Collection has bespoke sections that typically replicate deep decorative detailing inside and the chamfered putty line outside. With the Georgian bar you can recreate the pattern of the original windows to preserve your home's character or add new personality with the flair of designing your own patterns.

TRADITIONAL HARDWARE

Inspired by the appearance of 19th Century ironmongery, the Regal handles and stays enable you to replace your windows without losing the character of your home. Available in a range of nine exclusive finishes, our handles come with the added security benefit of key locking and working or dummy matching stays are available. Complete the authentic look with black or white butt hinges, these can be traditionally working or dummy for use with modern hinges.



SCAN ME TO SEE OUR FULL RANGE OF HARDWARE







AUTHENTIC CILL DETAIL

The Residence Collection offers a range of cills, if you are replacing an old timber cill 'The Radlington' is the modern interpretation of a timber cill and therefore the perfect choice. It is designed to authentically accompany your windows and doors so you can recreate that stunning traditional look.




The Radlington Cill 55mm x 165mm



The Radlington Cill 30mm x 165mm




RANGE OF CILLS



THE RADLINGTON CILL

95mm







Conservation Area Approved

Over the years, The Residence Collection windows and doors have been widely accepted in conservation areas and Grade II listed buildings across the UK.

If you are looking for support with your planning application we have some resources you might find useful, including CAD files for the different profiles, case studies and a full list of areas in the UK where The Residence Collection has been accepted.



The windows have been designed for timber replacement & aesthetically they look the part

NCHA Property Services









Conservation
Area Installation



Grade II Listed Installation

Look out for these icons when searching for an installer on our website. This means they will have experience in fitting The Residence Collection in conservation areas and/or listed buildings.



For replacing windows and doors in

conservation areas/

listed buildings in

Scotland or Northern

66 It's not timber, it's something better!





TIMBER WINDOWS IN NEED OF SOME SERIOUS TLC

Windows	Residence 9
Installer	Perfect Choice
Location	Howle Hill
Manufacturing Method	Mechanical joints
Configuration	Side-hung windows with a single horizontal Georgian bar & floating mullion was specified to create a French window
Colour	External: Cotswold Green Internal: Grained White
Glazing Bead	28mm decorative bead







Traditional Colours & Homes

Recreate or maintain heritage aesthetics with The Residence Collection.

Mix and match for the perfect Tudor mock look - Grained White sash with a No.10 Black frame and transom mullions. Match your corner-posts for a decorative look, and add leaded glass for the ultimate heritage aesthetic.

Corse Lawn is beautiful against Cotswold stone, whilst Grained White can perfectly replicate the prestige painted look of a manor house and English Oak can revive a sophisticated country barn.















¥ 団 ff @ in # よ

#myresidence #residencecollection

01452 300912 | residencecollection.co.uk | journey@residencecollection.co.uk